

# Ecosine Low-Voltage Economy Line of Passive Harmonic Filters



- Economy line of passive harmonic filters for THID <7%
- Help to comply with EN 61000-3-12, IEEE-519 and other PQ standards
- Support an efficient utilization of electrical system capacity
- Ideal for AC or DV motor drives with 6-pulse rectifier front-end
- Suitable for 200-240 V diode and thyristor (SCR) rectifiers applications



#### Performance indicators

Rated power [kW/HP]										
0	50	100	150	200	250					
2.5		12	25 HP							

# **Technical specifications**

Nominal operating voltage	3x 200 to 240 VAC ±10%
Operating frequency	60 Hz ±1 Hz
Total harmonic current distortion THID*	<7% @ rated power (with DC-Link choke) <13% @ rated power (without DC-Link choke)
Total demand distortion TDD	According to IEEE-519
Nominal motor drive input power rating	2.5 to 125 HP
Efficiency	>98% @ nominal line voltage and power
High potential test voltage	P -> E 2500 VAC (2 sec)
Protection category	IP 20
Cooling	Internal fan cooling, unregulated
Overload capability	1.6x rated current for 1 minute, once per hour
Ambient temperature range	-25°C to +45°C fully operational -25°C to +70°C transport and storage +45°C to +55°C derated operation**
Flammability corresponding to	UL 94 V-2 or better
Design corresponding to	UL 508, EN 61558-2-20, CE (LVD 2006/96/EC)
MTBF @ 45°C/500 V (Mil-HB-217F)	200,000 hours
SCCR***	100 kA
Earthing System	TN, TT, IT

\* System requirements: THVD <2%, line voltage unbalance <1%

Note: performance specifications in this datasheet refer to six-pulse diode rectifiers.

SCR rectifier front-end will produce different results, depending upon the firing angle of the thyristors. \*\* Iderated = Inominal \*  $\sqrt{70^{\circ}C-Tamb}/25^{\circ}C$ 

\*\*\* External UL-rated fuses required.

#### Approvals



# **Features and benefits**

FN 3418 LV (60 Hz) models of the ECOsine product family represent the very compact "economy line" with a THID performance of ≤7% (with Ldc). The performance is still sufficient to comply with EN 61000-3-12 or with IEEE-519 for Isc/IL <50. Schaffner ECOsine filters help to unburden the electrical infrastructure from excess loading and heat caused by current harmonics, and therefore support a better utilization of electric system capacity. Lower harmonics also reduce the risk of system

resonances and potential downtime of sensitive electronic equipment.

FN 3418 LV filters upgrade standard motor drives to "low-harmonic drives" quickly and easily.

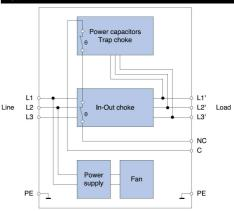
# **Typical applications**

Three-phase power conversion equipment with front-end six-pulse rectifier (diode or SCR)

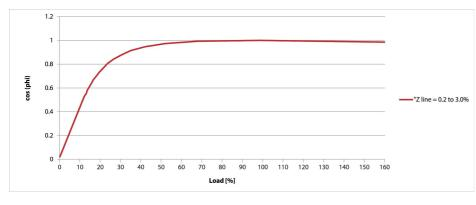
Motor drives, like those used e.g. in pump and fan applications

Battery chargers, incl. DC fast chargers for e-cars

#### Typical electrical schematic

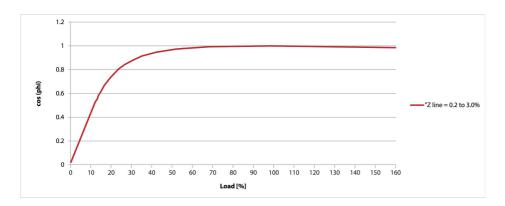


# Performance characteristics (for diode rectifiers)



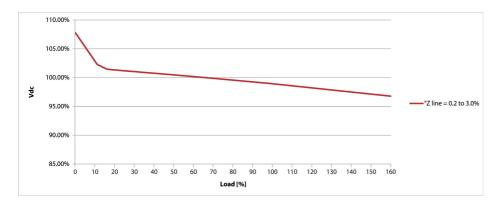
# THID – Total harmonic current distortion

ECOsine high power passive harmonic filter performance is optimized for rectifiers/motor drives with a dc-link choke. In such applications, a THID of roughly 7% can be expected. The use of a dc-link choke is highly recommended. In a system without  $L_{dc}$  a THID of 13% can be expected.



# **Displacement power factor**

At full load, ECOsine filters yield unity power factor. At lower load levels, the capacitive current into the power capacitors of the trap circuit cause a leading displacement power factor. This is the case with all types of passive filters with large capacitors. However, compared to traditional filters the useful range of Schaffner ECOsine is much extended (cos phi >0.9 from 35 to 100% of rated load).



# **DC-link voltage**

ECOsine harmonic filters have a very low impact on the dc-link voltage of the motor drive. The voltage boost/buck as a function of load can be seen in the performance graph beside. Tolerances are kept narrow in order to ensure that motor drives do not suffer from nuisance tripping because of under- or over-voltage situations.

# **Filter selection table**

Filter*	Rated load power @ 208 VAC/60 Hz	Power loss** @ 25℃/60 Hz		Input /output connections	Weight
	[HP]	[ <b>W</b> ]			[kg]
FN 3418 LV-8-44	2.5	41	-44		10
FN 3418 LV-11-44	3.5	81	-44		10
FN 3418 LV-15-44	5	72	-44		16
FN 3418 LV-21-33	7.5	152	-33		20
FN 3418 LV-28-33	10	214	-33		22
FN 3418 LV-35-33	12	277	-33		25
FN 3418 LV-41-33	15	289	-33		28
FN 3418 LV-53-34	20	383	-34		38
FN 3418 LV-65-34	25	393	-34		42
FN 3418 LV-80-35	30	493	-35		45
FN 3418 LV-105-35	40	514	-35		54
FN 3418 LV-130-40	50	741	-40		78
FN 3418 LV-160-40	60	832	-40		87
FN 3418 LV-190-40	75	873	-40		100
FN 3418 LV-240-99	100	876		-99	126
FN 3418 LV-310-99	125	984		-99	135

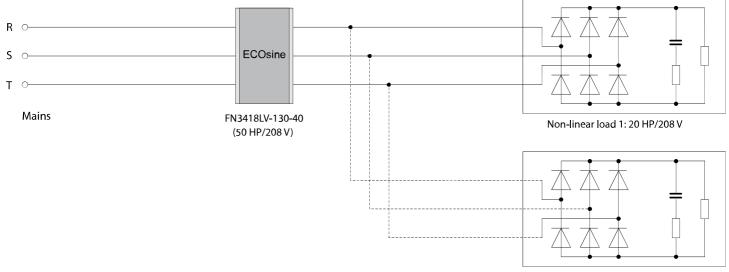
\* Filter to be selected by system voltage and load (motor drive) power. Note: the harmonic filter will reduce RMS input current.

Therefore, filter selection by current rating, as it is common for EMC/EMI filters, is not recommended.

\*\* Calculated power loss at rated load power.

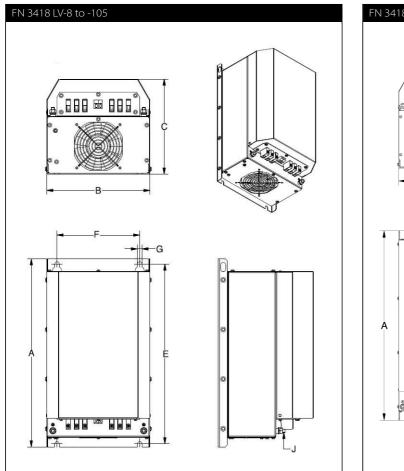
# **Filter application**

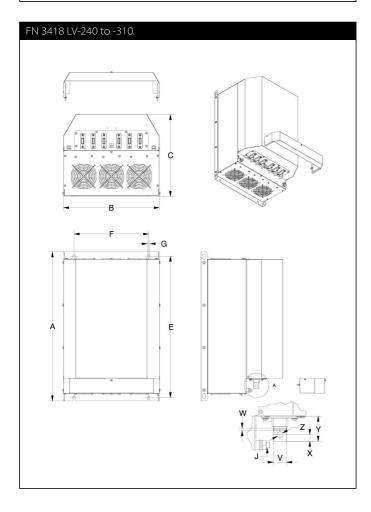
ECOsine filters are best installed directly at the input of 6-pulse rectifiers. It is possible to connect several non-linear loads (e.g. motor drives) in parallel. In this case the rating of the filter must match the sum of the power ratings of drives connected to it. The use of a (built-in) DC-link choke is recommended for best harmonics mitigation performance. If the expected input power exceeds the rating of the largest available filter, and a custom solution is not desired, then two or more filters can be wired in parallel. In this mode of operation, it is recommended to use filters with equal power ratings to ensure proper current sharing.

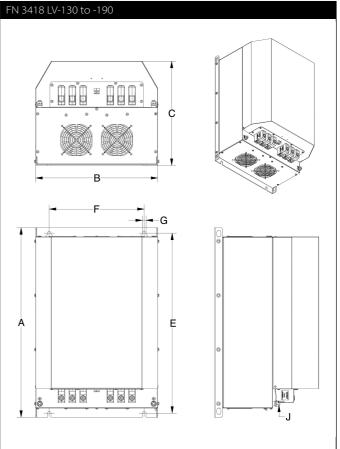


Non-linear load 2: 30 HP/208 V

# **Mechanical Data**







# Dimensions

FN 3418 LV	8	11	15	21	28	35	41	53	65	80	105	130	160	190	240	310
Α	390	390	390	455	455	455	455	520	520	580	580	700	700	700	700	700
В	185	185	185	250	250	250	280	280	280	280	280	450	450	450	450	450
c	190	190	190	230	230	230	230	248	248	248	248	385	385	385	385	385
E	370	370	370	435	435	435	435	500	500	555	555	665	665	665	665	665
F	140	140	140	200	200	200	200	225	225	225	225	350	350	350	350	350
G	9	9	9	11	11	11	11	11	11	11	11	13	13	13	13	13
J	M6	M6	M6	M8	M8	M8	M8	M8	M8	M10	M10	M10	M10	M10	M10	M10
v															25	25
w															6	6
x															12.5	12.5
Y															47	47
z															11	11

All dimensions in mm; 1 inch = 25.4 mm Tolerances according to: ISO 2768-m/EN 22768-m

Filter connector cross sections	-33	-34	-35	-40	-44	
Solid wire	16 mm <sup>2</sup>	35 mm <sup>2</sup>	50 mm <sup>2</sup>	95 mm <sup>2</sup>	10 mm <sup>2</sup>	
Flex wire	10 mm <sup>2</sup>	25 mm <sup>2</sup>	50 mm <sup>2</sup>	95 mm <sup>2</sup>	6 mm <sup>2</sup>	
AWG type wire	AWG 6	AWG 2	AWG 1/0	AWG 4/0	AWG 8	
Recommended torque	1.5–1.8 Nm	4.0–4.5 Nm	7–8 Nm	17–20 Nm	1.0–1.2 Nm	

Please visit www.schaffner.com to find more details on filter connectors.

# Installation

For more detailed information and step by step installation guidelines, please consult the user manual at www.schaffner.com or the installation instructions (delivered with each filter).

# Headquarters, global innovation and development

#### Switzerland

Schaffner Group Nordstrasse 11 4542 Luterbach T +41 32 681 66 26 info@schaffner.com www.schaffner.com

To find your local partner within Schaffner's global network: <u>www.schaffner.com</u>

#### © 2018 Schaffner Group

The content of this document has been carefully checked and understood. However, neither Schaffner nor its subsidiaries assume any liability whatsoever for any errors or inaccuracies of this document and the consequences thereof. Published specifications are subject to change without notice. Product suitability for any area of application must ultimately be determined by the customer. In all cases, products must never be operated outside their published specifications. Schaffner does not guarantee the availability of all published products. This disclaimer shall be governed by substantive Swiss law and resulting disputes shall be settled by the courts at the place of business of Schaffner Holding AG. Latest publications and a complete disclaimer can be downloaded from the Schaffner website. All trademarks recognized.

# Sales and application centers

#### China

# Schaffner EMC Ltd. Shanghai

T20-3 C, No 565 Chuangye Road, Pudong district 201201 Shanghai T +86 21 3813 9500 cschina@schaffner.com www.schaffner.com.cn

### Finland

Schaffner Oy Sauvonrinne 19 H 08500 Lohja T +358 50 468 7284 finlandsales@schaffner.com

#### France

**Schaffner EMC S.A.S.** 16-20 Rue Louis Rameau 95875 Bezons T +33 1 34 34 30 60 F +33 1 39 47 02 28 francesales@schaffner.com

#### Germany

Schaffner Deutschland GmbH Schoemperlenstrasse 12B 76185 Karlsruhe

T +49 721 56910 F +49 721 569110 germanysales@schaffner.com

India

# Schaffner India Pvt. Ltd

REGUS WORLD TRADE CENTRE WTC, 22nd Floor Unit No 2238, Brigade Gateway Campus, 26/1, Dr. Rajkumar Road Malleshwaram (W) 560055 Bangalore T +91 80 67935355 indiasales@schaffner.com

## Italy

**Schaffner EMC S.r.l.** Via Ticino, 30 20900 Monza (MB) T +39 039 21 41 070

italysales@schaffner.com

# Japan

Schaffner EMC K.K. 1-32-12, Kamiuma, Setagaya-ku 7F Mitsui-seimei Sangenjaya Bldg. 154-0011 Tokyo T +81 3 5712 3650 F +81 3 5712 3651 japansales@schaffner.com www.schaffner.jp

# Singapore

#### **Schaffner EMC Pte Ltd.** #05-09, Kg Ubi Ind. Estate 408705 Singapore

T +65 6377 3283 F +65 6377 3281 singaporesales@schaffner.com

# Spain

#### Schaffner EMC España Calle Caléndula 93, Miniparc III, Edificio E El Soto de Moraleja, Alcobendas 28109 Madrid T +34 917 912 900 F +34 917 912 901

spainsales@schaffner.com

# Sweden

Schaffner EMC AB Tegeluddsvägen 76, 2tr 115 28 Stockholm T +46 8 5050 2425 swedensales@schaffner.com www.schaffner.com

#### Switzerland

Schaffner EMV AG Nordstrasse 11 4542 Luterbach T +41 32 681 66 26 switzerlandsales@schaffner.com

#### Taiwan R.O.C.

#### Schaffner EMV Ltd.

20 Floor-2, No 97, Section 1, XinTai 5th Road 22175 XiZhi District New Taipei City 22175 T +886 2 2697 5500 F +886 2 2697 5533 taiwansales@schaffner.com www.schaffner.com.tw

#### Thailand

# Schaffner EMC Co. Ltd.

Northern Region Industrial Estate 67 Moo 4 Tambon Ban Klang Amphur Muangg P.O. Box 14 51000 Lamphun T +66 53 58 11 04 F +66 53 58 10 19 thailandsales@schaffner.com

#### United Kingdom

Schaffner Ltd. 5 Ashville Way, Molly Millars Lane Wokingham RG41 2PL Berkshire T +44 118 9770070 F +44 118 9792969 uksales@schaffner.com

### USA

#### Schaffner EMC Inc.

52 Mayfield Avenue 08837 Edison, New Jersey T +1 800 367 5566 T +1 732 225 9533 F +1 732 225 4789 usasales@schaffner.com www.schaffnerusa.com

#### Schaffner North America

6722 Thirlane Road 24019 Roanoke, Virginia T +1 276 228 7943 F +1 276 228 7953

#### **Schaffner North America**

823 Fairview Road 24382 Wytheville, Virginia T +1 276 228 7943 F +1 276 228 7258